PHYSICS OF ELEMENTARY PARTICLES AND ATOMIC NUCLEI. THEORY

# Comparison of the Lindhard–Sørensen and Mott–Bloch Corrections to the Bethe Stopping Formula at Moderately Relativistic Energies

P. B. Kats<sup>*a*</sup>, K. V. Halenka<sup>*a*</sup>, and O. O. Voskresenskaya<sup>*b*</sup>, \*

<sup>a</sup> Brest State A.S. Pushkin University, Brest, 224016 Belarus <sup>b</sup> Joint Institute for Nuclear Research, Dubna, Moscow oblast, 141980 Russia \* e-mail: voskr@jinr.ru

Received October 9, 2020; revised November 11, 2020; accepted November 17, 2020

Abstract—A comparative study of the total Mott and Bloch correction and the Lindhard–Sørensen correction in the point nucleus approximation to the Bethe stopping formula is performed for the ranges of a gamma factor  $1 \leq \gamma \leq 10$  and the ion nuclear charge number  $6 \leq Z \leq 114$ . It is shown that the accurate calculation of the Mott–Bloch correction based on the Mott exact cross section using a method previously proposed by one of the authors gives excellent agreement between its values and the values of the Lindhard–Sørensen correction in the  $\gamma$  and Z ranges under consideration. It is also demonstrated that the results of stopping power calculations obtained by the two above-mentioned rigorous methods provide the best agreement with experimental data in contrast with the results of approximate methods, such as the methods of Ahlen, Jackson–McCarthy, etc.

**Keywords:** energy loss, stopping power, heavy ions **DOI:** 10.1134/S1547477121030079

# INTRODUCTION

Research on the penetration of heavy ions in a material and the material stopping power is of great applied interest in the field of materials and surface science, radiation medicine and biology, as well as for medical, nuclear and aerospace engineering (in particular, in ion-beam therapy, ion implantation, ion beam-analysis, and ion-beam modification of materials) [1, 2].

Electronic stopping of a point relativistic heavy ion in solids is described by the relativistic version of the Bethe formula [3] that is obtained in the first-order Born approximation. This formula, taking into account the density effect, reads

$$-\frac{d\overline{E}}{dx} = \zeta L, \quad L = L_0 = \ln\left(\frac{E_m}{I}\right) - \beta^2 - \frac{\delta}{2},$$
  
$$\zeta = 4\pi r^2 mc^2 N_e \left(\frac{Z}{\beta}\right)^2 = 4\pi r^2 mc^2 N_A \rho \frac{Z'}{A} \left(\frac{Z}{\beta}\right)^2,$$
  
$$E_m = \frac{2mc^2\beta^2}{1-\beta^2},$$

or, in units  $MeV g^{-1} cm^2$ , it can be rewritten as follows:

$$-\frac{d\overline{E}}{\rho dx} = \tilde{\zeta}L, \quad \tilde{\zeta} = 4\pi r^2 mc^2 \tilde{N}_e \left(\frac{Z}{\beta}\right)^2$$
$$= 0.307075 \frac{Z'}{A} \left(\frac{Z}{\beta}\right)^2. \tag{1}$$

In these equations, x denotes the distance traveled by a particle; L is the so-called "stopping number" and  $L_0$  denotes the "Bethe logarithm";  $E_m$  is the maximum transferrable energy to an electron of mass m and classical radius  $r = e^2/(mc^2)$  in a collision with the particle of velocity  $\beta c$ ; I is the effective ionization potential of the absorber atoms; Z is the charge number of incident nucleus;  $\delta/2$  describes the density effect correction of Fermi; and  $N_e$  is the electron density of a material that is either measured in electrons/g  $(\tilde{N}_e = N_A Z'/A)$  or in electrons/cm<sup>3</sup> ( $N_e = N_A \rho Z'/A$ ), where  $\rho$  is density of a material in g cm<sup>-3</sup>,  $N_A$  denotes the Avogadro number, Z' and A refer to the atomic number and weight of the absorber [4, 5].

The above expressions are applicable if  $Z\alpha/\beta \ll 1$ , where  $\alpha$  is the fine-structure constant. If this condition is not satisfied, the Bloch correction  $\Delta L_{\rm B}$  [6] to the  $L_0$  and the Mott correction  $\Delta L_{\rm M}$  based on the Mott exact cross section [7] are also introduced:

$$\Delta L_{\rm B} = \psi(1) - \operatorname{Re} \psi(1 + iZ\alpha/\beta)$$

with the digamma function  $\psi$  and

$$\Delta L_{\rm M} = \frac{\tilde{N}_e}{\tilde{\zeta}} \int_{\varepsilon}^{E_m} E\left[\left(\frac{d\sigma}{dE}\right)_{\rm M} - \left(\frac{d\sigma}{dE}\right)_{\rm FB}\right] dE.$$
(2)

Here,  $\varepsilon$  is some energy above which the atomic electron binding energy may be neglected, and  $(d\sigma/dE)_{M(FR)}$  are, respectively, the Mott and Born

expressions for the scattering cross section of electrons on nuclei. Switching in the expression (2) from integration over the energy *E* transferred to an electron to integration over the center-of-mass scattering angle  $\theta$ , we can rewrite (2) in the form

$$\Delta L_{\rm M} = 2\pi \frac{N_e E_m}{\tilde{\zeta}}$$

$$\times \int_{\theta_0}^{\pi} \left[ \left( \frac{d\sigma(\theta)}{d\Omega} \right)_{\rm M} - \left( \frac{d\sigma(\theta)}{d\Omega} \right)_{\rm FB} \right] \sin^2 \left( \frac{\theta}{2} \right) \sin \theta d\theta, \qquad (3)$$

where  $\theta_0$  denotes the scattering angle corresponding to  $\epsilon$  and  $\Omega$  is the scattering cross section solid angle.

In the range  $\gamma \leq 10$ , the stopping power is welldescribed by (1) including the stopping number  $L = L_0 + \Delta L$  with the sum of the above corrections,

$$\Delta L = \Delta L_{\rm MB} = \Delta L_{\rm M} + \Delta L_{\rm B}.$$
 (4)

The importance of this total "Mott–Bloch correction" was shown, in particular, for the interpretation of the experiment at the GSI/SIS accelerator ( $\gamma \sim 2$ ) [8] and other experiments (e.q. [9–11]).

The Mott correction was first observed experimentally by Tarle and Solarz [12] and later measured with greater precision by Salamon et al. [13]. It was first calculated by Eby and Morgan [14, 15] by numerical integration of (2) for several values of Z and  $\beta$ . These calculations demonstrated the significance of Mott's correction to the Bethe–Bloch formula for incident nuclei with  $Z \ge 20$ .

Since the expressions (2) and (3) for  $\Delta L_{\rm M}$  are extremely inconvenient for practical application, the analytical expressions for  $\Delta L_{\rm M}$  in the second<sup>1</sup> and third order Born approximations were also proposed [15] based on the relevant approximate McKinley-Feshbach and Johnson-Weber-Mullin results for the Mott exact cross section [17, 18]. A closed third-order Born expression for  $\Delta L_{\rm M}$  was also obtained by Ahlen [19], and several other approximate expressions were proposed for this correction (see e.g. [20]). The drawback of these approximate expressions is their restricted range of application, roughly estimated by the relation  $Z/\beta \le 100$ , and the essentially uncertain accuracy. Moreover, the incorrect threshold (in the limit  $\beta \rightarrow 0$ ) behavior of these expressions precludes their use for calculating the total ranges of relativistic heavy ions in matter. Therefore, obtaining convenient rigorous expressions for corrections to the Bethe logarithm is very important.

In 1996 it was shown that computing the integrals (2), (3) can be reduced to a summing the fast converging infinite series whose terms are bilinear in the Mott partial amplitudes and a question was raised regarding the choice of an efficient method for numerical summation of these series [21]. In the same year, Lindhard and Sørensen proposed a correction to the Bethe equation, taking into account a finite size of the projectile nucleus at ultrarelativistic energies ( $\gamma \ge 10$ ) [22] and their prediction of the finite nuclear size effect was confirmed at the CERN/SPS accelerator with the 160 GeV/u Pb beam ( $\gamma = 168$ ) [23]. As in the previous period approximate methods for calculating the Mott correction became widespread (the Jackson–McCurthy, Ahlen methods and others), the Mott correction began to be identified with its approximations and an opinion began to form about the "approximate nature" of this correction, as well as about replacing the total Mott–Bloch correction with "more precise" correction of Lindhard and Sørensen [22, 24, 25].

In this work, we will carry out a numerical investigation which shows that at moderately relativistic energies ( $\gamma \leq 10$ ), when a projectile can be considered as a point-like particle, the method based on calculating the Mott-exact cross section and the Lindhard– Sørensen method give completely coinciding results, while the results of approximate methods for calculating the Mott corrections and stopping power differ significantly from these results. The outline of this paper is as follows. We first consider the formulas that used later in the calculation of the corrections to the Bethe sopping power (Section 1). Then we present numerical results for these corrections (Sections 2–4) and the stopping power (Section 5) based on them. Finally, we short summarize our findings.

This paper is devoted to the memory of Alexander Tarasov, who owns a decisive contribution to the work [21].

### 1. BASIC FORMULAE

The Mott corrections were calculated by us with the aid of the method [21] and using the approximations of Jackson and McCurthy (second Born approximation) [16], Morgan and Eby (third-order Born approximation) [15], Ahlen [19], and Matveev [20].

The second-order Born approximation to the Mott correction obtained by Jackson and McCurthy [16] and independently by Morgan and Eby [15], based on the approximate McKinley–Feshbach results for the Mott-exact cross section  $(d\sigma/dE)_{MMF}$  [17], reads

$$\Delta L_{\rm MJM} = \frac{\tilde{N}_e}{\tilde{\zeta}} \int_0^{E_m} E\left[ \left( \frac{d\sigma}{dE} \right)_{\rm MMF} - \left( \frac{d\sigma}{dE} \right)_{\rm FB} \right] dE$$

$$= \frac{1}{2} \pi \alpha \beta Z.$$
(5)

From the approximate Johnson–Weber–Mullin results for the Mott-exact cross section  $(d\sigma/dE)_{MJWM}$  [18], Morgan and Eby [15] obtained the following

<sup>&</sup>lt;sup>1</sup> This result has been previously obtained by Jackson and McCurthy [16].

closed analytical form for the third-order Born approximation to the  $\Delta L_{\rm M}$ :

$$\Delta L_{\rm MME3} = \frac{\tilde{N}_e}{\tilde{\zeta}} \int_0^{E_m} E\left[ \left( \frac{d\sigma}{dE} \right)_{\rm MJWM} - \left( \frac{d\sigma}{dE} \right)_{\rm FB} \right] dE$$
$$= \frac{1}{2} \left\{ \pi \alpha \beta Z + (\alpha Z)^2 \qquad (6) \right.$$
$$\times \left[ \left. \pi^2 / 3 + 1 + \beta^2 \left\{ \pi^2 \left( 3 / 4 - \ln 2 \right) + 0.5 (\zeta(3) - 3) \right\} \right] \right\}.$$

Here  $\zeta(3)$  is the Riemann Zeta function.

Ahlen [19] has taken advantage of the  $Z^7$  expansion derived by Curr [26] for the Mott cross section to obtain an analytical expression for the Mott correction. The form recommended by Ahlen for  $\Delta L_{\rm M}$  is as follows:

$$\Delta L_{\rm MA} = \frac{1}{2} \eta \beta^2 \left\{ [1.725 + 0.52\pi \cos \chi] + \eta [3.246 - 0.451\beta^2] + \eta^2 [0.987 + 1.552\beta^2] + \eta^3 [-2.696 + \beta^2 (4.569 - 0.494\beta^2)] + \eta^4 [-1.170 + \beta^2 (0.222 + 1.254\beta^2)] \right\},$$
(7)  
$$\cos \chi = \operatorname{Re} \frac{\Gamma(1/2 - i\eta)\Gamma(1 + i\eta)}{\Gamma(1/2 + i\eta)\Gamma(1 - i\eta)},$$
$$\eta = Z\alpha/\beta.$$

The function  $\cos \chi$  is defined by Doggett and Spencer [27] and is tabulated in [28] for various values of  $\eta$ .

An another convenient approximate expression for  $\Delta L_{\rm M}$  (with restriction  $Z \le 92$  and  $\gamma \le 10$ ) is proposed by Matveev [20]:

$$\Delta L_{\rm MMT} = \ln[f(Z,\beta)],$$
  

$$f(Z,\beta) = 1 + \{0.222592\beta - 0.042948\beta^{2} + (0.6016 + 5.15289\beta - 3.73293\beta^{2})Z\alpha$$
(8)  

$$- (0.52308 + 5.71287\beta - 8.11358\beta^{2})(Z\alpha)^{2}\}^{2}.$$

The problem of calculating the Mott correction to all orders in  $Z\alpha$  was solved by authors of [21] for the limit  $\varepsilon \rightarrow 0$ ,

$$\Delta L_{\rm MVSTT} = \frac{mc^2\beta^2}{4\pi(Ze^2)^2}$$
$$\times \lim_{\varepsilon \to 0} \int_{\varepsilon}^{E_m} E\left[\left(\frac{d\sigma}{dE}\right)_{\rm M} - \left(\frac{d\sigma}{dE}\right)_{\rm FB}\right] dE,$$

where  $\Delta L_{\rm M}$  was expressed in terms of the rapidly converging series,

$$\Delta L_{\text{MVSTT}} = \frac{2}{\eta^2} \sum_{k=0}^{\infty} \frac{k(k+1) + \xi^2}{2k+1} \left( \left| F_{\text{M}}^{(k)} \right|^2 - \left| F_{Z}^{(k)} \right|^2 \right),$$

$$F_{\text{M}}^{(k)} = \frac{i}{2} \left( -1 \right)^k \left[ k C_{\text{M}}^{(k)} + (k+1) C_{\text{M}}^{(k+1)} \right],$$

$$F_{Z}^{(k)} = \frac{i}{2} \left( -1 \right)^k \left[ k C_{Z}^{(k)} + (k+1) C_{Z}^{(k+1)} \right],$$

$$C_{Z}^{(k)} = e^{-i\pi k} \frac{\Gamma(k-i\eta)}{\Gamma(k+1+i\eta)},$$

$$C_{\text{M}}^{(k)} = e^{-i\pi \rho_k} \frac{\Gamma(\rho_k - i\eta)}{\Gamma(\rho_k + 1 + i\eta)},$$

$$\eta = \frac{Z\alpha}{\beta}, \quad \xi = \frac{\eta}{\gamma}, \quad \rho_k = \sqrt{k^2 - Z^2 \alpha^2}.$$
(9)

The Lindhard–Sørensen correction was derived by authors [22] using the exact solution to the Dirac equation with spherically symmetric potential. For pointlike nuclei, it can be represented as [24]

$$\Delta L_{\rm LS} = \frac{\beta^2}{2} + \frac{1}{\eta^2} \sum_{k=1}^{\infty} k \left[ \frac{k-1}{2k-1} \sin^2(\delta_k - \delta_{k-1}) + \frac{k+1}{2k+1} \right]$$

$$\times \sin^2(\delta_{-k} - \delta_{-k-1}) + \frac{\eta^2}{(4k^2 - 1)(\gamma^2 k^2 + \eta^2)} - \frac{\eta^2}{k^2} , \quad (10)$$

$$\delta_k = \varphi_k - \arg \Gamma(\rho_k + 1 + i\eta) + \frac{\pi}{2}(l - \rho_k),$$

$$e^{2i\varphi_k} = \frac{k - i\xi}{\rho_k - i\eta}, \quad l = \begin{cases} k, & k > 0, \\ -k - 1, & k < 0. \end{cases}$$

Here,  $\delta_k$  is the Coulomb phase shifts and  $\gamma$  is identical to the usual Lorentz factor  $\gamma = (1 - \beta^2)^{-1/2}$ .

The effect of finite nuclear size appears as a modification to the Coulomb phase shifts  $\delta_k$  in (11).

If we represent the Bloch correction as a series [22],

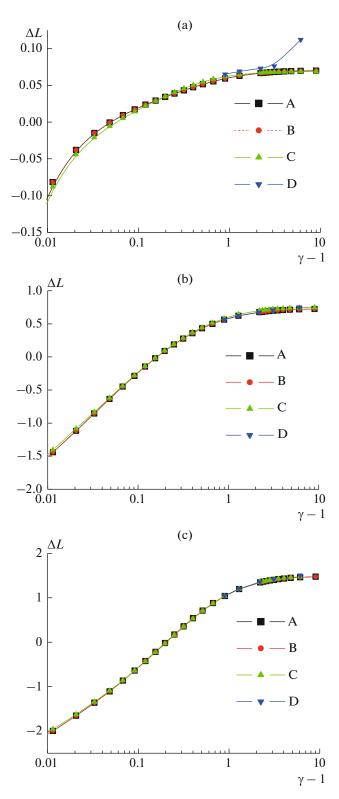
$$\Delta L_{\rm B} = \sum_{k=1}^{\infty} \left( \frac{k}{k^2 + \eta^2} - \frac{1}{k} \right), \tag{11}$$

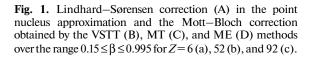
we can write the difference between the Lindhard– Sørensen and Bloch corrections as follows:

$$\Delta L_{\text{LS}-B} = \frac{\beta^2}{2} + \frac{1}{\eta^2} \sum_{k=1}^{\infty} k \left[ \frac{k-1}{2k-1} \sin^2(\delta_k - \delta_{k-1}) + \frac{k+1}{2k+1} \sin^2(\delta_{-k} - \delta_{-k-1}) + \frac{\eta^2}{(4k^2-1)(\gamma^2 k^2 + \eta^2)} - \frac{\eta^2}{k^2 + \eta^2} \right].$$
(12)

## 2. NUMERICAL RESULTS FOR THE LINDHARD–SØRENSEN AND MOTT–BLOCH CORRECTIONS

The numerical values of the  $\Delta_{LS}$  and  $\Delta L_{MB}$  corrections were found by us by the methods [22] and [21] over the Z and  $\beta$  ranges  $6 \le Z \le 114$  and  $0.150 \le \beta \le 0.995$  using the Wolfram Mathematica computing system. These results were also compared with the total





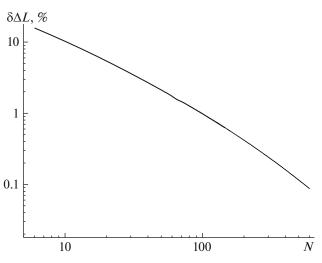


Fig. 2. Dependence of the relative difference  $\delta\Delta L$  between the Lindhard–Sørensen and Mott–Bloch corrections on the upper summation limit *N* (for *Z* = 118,  $\beta$  = 0.6).

Mott–Bloch correction computed in [15] by numerically integrating the Mott cross section (see Table 1 and Fig. 1).

As can be seen, there is a remarkable agreement between the Lindhard–Sørensen correction and the total Mott–Bloch correction obtained by the method [21]. In both cases, the summation was carried out up to k = 5000. Since both results are based on the solution of the Dirac equation in the Coulomb field, this agreement is explainable<sup>2</sup>.

For a number of values of Z and  $\beta$ , there are significant differences in the corrections  $\Delta L_{\text{MBVSTT}}$  and  $\Delta L_{\text{MBME}}$ , which was already noted in [29]. The coincidence of the calculation results for  $\Delta L_{\text{LS}}$  and  $\Delta L_{\text{MBVSTT}}$  suggests that these discrepancies are related to the typos or computational errors in [15].

The dependence of the  $\Delta L_{\rm LS}$  correction on the  $\gamma$  factor in Fig. 1 exactly corresponds to the same dependence presented in [22].

## 3. RELATIVE DIFFERENCE BETWEEN THE LINDHARD–SØRENSEN AND MOTT–BLOCH CORRECTIONS

We also evaluated the relative difference  $\delta\Delta L$  between the Lindhard–Sørensen and Mott–Bloch corrections,

$$\delta \Delta L = \frac{\Delta L_{\rm MBVSTT} - \Delta L_{\rm LS}}{\Delta L_{\rm LS}} \times 100\%,$$

<sup>&</sup>lt;sup>2</sup> The authors of [21, 22] essentially consider one and the same integral (4) [21], proportional to the difference of transport cross sections (8) from [22], which is taken in different ways in these works. Since this integral is the difference of two diverging integrals, the result depends on the method of its finding. As a result, the authors of [21] get only the Mott correction, which must then be summed up with the Bloch correction, while the authors of [22] immediately get this sum.

$\beta/Z$	6	12	26	36	52
0.85	$\begin{split} \Delta L_{\rm LS} &= 0.059 \\ \Delta L_{\rm MBVSTT} &= 0.059 \\ \Delta L_{\rm MBMT} &= 0.061 \\ \Delta L_{\rm MBME} &= 0.065 \end{split}$	$\begin{split} \Delta L_{\rm LS} &= 0.120 \\ \Delta L_{\rm MBVSTT} &= 0.120 \\ \Delta L_{\rm MBMT} &= 0.110 \\ \Delta L_{\rm MBME} &= 0.125 \end{split}$	$\Delta L_{\rm LS} = 0.267$ $\Delta L_{\rm MBVSTT} = 0.267$ $\Delta L_{\rm MBMT} = 0.258$ $\Delta L_{\rm MBME} = 0.269$	$\Delta L_{\rm LS} = 0.377$ $\Delta L_{\rm MBVSTT} = 0.377$ $\Delta L_{\rm MBMT} = 0.380$ $\Delta L_{\rm MBME} = 0.379$	$\Delta L_{\rm LS} = 0.562$ $\Delta L_{\rm MBVSTT} = 0.562$ $\Delta L_{\rm MBMT} = 0.583$ $\Delta L_{\rm MBME} = 0.564$
0.90	$\Delta L_{\rm LS} = 0.063$ $\Delta L_{\rm MBVSTT} = 0.063$ $\Delta L_{\rm MBMT} = 0.065$ $\Delta L_{\rm MBME} = 0.069$	$\Delta L_{\rm LS} = 0.128$ $\Delta L_{\rm MBVSTT} = 0.128$ $\Delta L_{\rm MBMT} = 0.111$ $\Delta L_{\rm MBME} = 0.125$	$\Delta L_{\rm LS} = 0.288$ $\Delta L_{\rm MBVSTT} = 0.288$ $\Delta L_{\rm MBMT} = 0.273$ $\Delta L_{\rm MBME} = 0.293$	$\Delta L_{\rm LS} = 0.411$ $\Delta L_{\rm MBVSTT} = 0.411$ $\Delta L_{\rm MBMT} = 0.409$ $\Delta L_{\rm MBME} = 0.413$	$\Delta L_{\rm LS} = 0.621$ $\Delta L_{\rm MBVSTT} = 0.621$ $\Delta L_{\rm MBMT} = 0.644$ $\Delta L_{\rm MBME} = 0.622$
0.95	$\Delta L_{\rm LS} = 0.067$ $\Delta L_{\rm MBVSTT} = 0.067$ $\Delta L_{\rm MBMT} = 0.067$ $\Delta L_{\rm MBME} = 0.073$	$\Delta L_{\rm LS} = 0.136$ $\Delta L_{\rm MBVSTT} = 0.136$ $\Delta L_{\rm MBMT} = 0.118$ $\Delta L_{\rm MBME} = 0.143$	$\Delta L_{\rm LS} = 0.309$ $\Delta L_{\rm MBVSTT} = 0.309$ $\Delta L_{\rm MBMT} = 0.284$ $\Delta L_{\rm MBME} = 0.313$	$\Delta L_{\rm LS} = 0.443$ $\Delta L_{\rm MBVSTT} = 0.443$ $\Delta L_{\rm MBMT} = 0.434$ $\Delta L_{\rm MBME} = 0.443$	$\Delta L_{\rm LS} = 0.676$ $\Delta L_{\rm MBVSTT} = 0.676$ $\Delta L_{\rm MBMT} = 0.701$ $\Delta L_{\rm MBME} = 0.675$
0.97	$\Delta L_{\rm LS} = 0.068$ $\Delta L_{\rm MBVSTT} = 0.068$ $\Delta L_{\rm MBME} = 0.076$	$\Delta L_{\rm LS} = 0.139$ $\Delta L_{\rm MBVSTT} = 0.139$ $\Delta L_{\rm MBMT} = 0.119$ $\Delta L_{\rm MBME} = 0.146$	$\Delta L_{\rm LS} = 0.317$ $\Delta L_{\rm MBVSTT} = 0.317$ $\Delta L_{\rm MBMT} = 0.288$ $\Delta L_{\rm MBME} = 0.321$	$\Delta L_{\rm LS} = 0.455$ $\Delta L_{\rm MBVSTT} = 0.455$ $\Delta L_{\rm MBMT} = 0.443$ $\Delta L_{\rm MBME} = 0.457$	$\Delta L_{\rm LS} = 0.698$ $\Delta L_{\rm MBVSTT} = 0.698$ $\Delta L_{\rm MBMT} = 0.723$ $\Delta L_{\rm MBME} = 0.705$
0.99	$\Delta L_{\rm LS} = 0.070$ $\Delta L_{\rm MBVSTT} = 0.070$ $\Delta L_{\rm MBMT} = 0.069$ $\Delta L_{\rm MBME} = 0.112$	$\Delta L_{\rm LS} = 0.142$ $\Delta L_{\rm MBVSTT} = 0.142$ $\Delta L_{\rm MBWT} = 0.120$ $\Delta L_{\rm MBME} = 0.185$	$\Delta L_{\rm LS} = 0.325$ $\Delta L_{\rm MBVSTT} = 0.325$ $\Delta L_{\rm MBMT} = 0.291$ $\Delta L_{\rm MBME} = 0.367$	$\begin{split} \Delta L_{\rm LS} &= 0.467\\ \Delta L_{\rm MBVSTT} &= 0.467\\ \Delta L_{\rm MBMT} &= 0.451\\ \Delta L_{\rm MBME} &= 0.502 \end{split}$	$\Delta L_{\rm LS} = 0.718$ $\Delta L_{\rm MBVSTT} = 0.718$ $\Delta L_{\rm MBMT} = 0.744$ $\Delta L_{\rm MBME} = 0.752$
$\beta/Z$	60	80	92	104	114
0.85	$\Delta L_{\rm LS} = 0.659$ $\Delta L_{\rm MBVSTT} = 0.659$ $\Delta L_{\rm MBMT} = 0.681$ $\Delta L_{\rm MBME} = 0.662$	$\Delta L_{\rm LS} = 0.903$ $\Delta L_{\rm MBVSTT} = 0.903$ $\Delta L_{\rm MBWT} = 0.912$ $\Delta L_{\rm MBME} = 0.914$	$\Delta L_{\rm LS} = 1.040$ $\Delta L_{\rm MBVSTT} = 1.040$ $\Delta L_{\rm MBMT} = 1.039$ $\Delta L_{\rm MBME} = 1.051$	$\Delta L_{\rm LS} = 1.145$ $\Delta L_{\rm MBVSTT} = 1.145$ $\Delta L_{\rm MBMT} = 1.157$ $\Delta L_{\rm MBME} = 1.150$	$\Delta L_{\rm LS} = 1.170$ $\Delta L_{\rm MBVSTT} = 1.170$ $\Delta L_{\rm MBMT} = 1.251$ $\Delta L_{\rm MBME} = 1.17$
0.90					
0.20	$\Delta L_{\rm LS} = 0.733$ $\Delta L_{\rm MBVSTT} = 0.733$ $\Delta L_{\rm MBMT} = 0.762$ $\Delta L_{\rm MBME} = 0.736$	$\Delta L_{\rm LS} = 1.024$ $\Delta L_{\rm MBVSTT} = 1.024$ $\Delta L_{\rm MBWT} = 1.042$ $\Delta L_{\rm MBME} = 1.033$	$\Delta L_{\rm LS} = 1.196$ $\Delta L_{\rm MBVSTT} = 1.196$ $\Delta L_{\rm MBMT} = 1.199$ $\Delta L_{\rm MBME} = 1.202$	$\Delta L_{\rm LS} = 1.338$ $\Delta L_{\rm MBVSTT} = 1.338$ $\Delta L_{\rm MBMT} = 1.346$ $\Delta L_{\rm MBME} = 1.343$	$\Delta L_{\rm LS} = 1.392$ $\Delta L_{\rm MBVSTT} = 1.392$ $\Delta L_{\rm MBMT} = 1.462$ $\Delta L_{\rm MBME} = 1.392$
0.95	$\Delta L_{\rm LS} = 0.733$ $\Delta L_{\rm MBVSTT} = 0.733$ $\Delta L_{\rm MBMT} = 0.762$	$\Delta L_{\rm MBVSTT} = 1.024$ $\Delta L_{\rm MBMT} = 1.042$	$\Delta L_{\rm MBVSTT} = 1.196$ $\Delta L_{\rm MBMT} = 1.199$	$\Delta L_{\rm MBVSTT} = 1.338$ $\Delta L_{\rm MBMT} = 1.346$	$\Delta L_{\rm MBVSTT} = 1.392$ $\Delta L_{\rm MBMT} = 1.462$
	$\Delta L_{\rm LS} = 0.733$ $\Delta L_{\rm MBVSTT} = 0.733$ $\Delta L_{\rm MBMT} = 0.762$ $\Delta L_{\rm MBME} = 0.736$ $\Delta L_{\rm LS} = 0.802$ $\Delta L_{\rm MBVSTT} = 0.802$ $\Delta L_{\rm MBVTT} = 0.838$	$\Delta L_{\text{MBVSTT}} = 1.024$ $\Delta L_{\text{MBMT}} = 1.042$ $\Delta L_{\text{MBME}} = 1.033$ $\Delta L_{\text{LS}} = 1.140$ $\Delta L_{\text{MBVSTT}} = 1.140$ $\Delta L_{\text{MBMT}} = 1.169$	$\Delta L_{\text{MBVSTT}} = 1.196$ $\Delta L_{\text{MBMT}} = 1.199$ $\Delta L_{\text{MBME}} = 1.202$ $\Delta L_{\text{LS}} = 1.345$ $\Delta L_{\text{MBVSTT}} = 1.345$ $\Delta L_{\text{MBVTT}} = 1.354$	$\Delta L_{\text{MBVSTT}} = 1.338$ $\Delta L_{\text{MBMT}} = 1.346$ $\Delta L_{\text{MBME}} = 1.343$ $\Delta L_{\text{LS}} = 1.527$ $\Delta L_{\text{MBVSTT}} = 1.527$ $\Delta L_{\text{MBVT}} = 1.529$	$\Delta L_{\text{MBVSTT}} = 1.392$ $\Delta L_{\text{MBMT}} = 1.462$ $\Delta L_{\text{MBME}} = 1.392$ $\Delta L_{\text{LS}} = 1.614$ $\Delta L_{\text{MBVSTT}} = 1.614$ $\Delta L_{\text{MBMT}} = 1.667$

**Table 1.** Lindhard–Sørensen ( $\Delta L_{LS}$ ) correction in the point nucleus approximation and the Mott–Bloch ( $\Delta L_{MB}$ ) correction obtained by the VSTT, MT, and ME methods over the Z and  $\beta$  ranges  $6 \le Z \le 114$  and  $0.85 \le \beta \le 0.99$ 

PHYSICS OF PARTICLES AND NUCLEI LETTERS Vol. 18 No. 3 2021

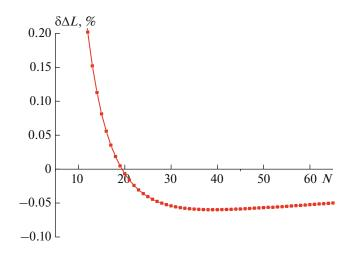


Fig. 3. Dependence of the relative difference between the Lindhard–Sørensen and Mott–Bloch corrections on the upper summation limit N (for Z = 118 and  $\beta = 0.6$ ).

as a function of the upper summation limit *N*. Figure 2 shows that the  $\delta\Delta L$  value becomes less than 1% already at N = 100 for Z = 118 and  $\beta = 0.6$ . For smaller *Z*, the value of  $\delta\Delta L = 1\%$  is reached even faster. At N > 600, the relative error when using  $\Delta L_{\text{MBVSST}}$  is less than 0.1%.

When we represent this difference as a series using (11),

$$\Delta L_{\text{MBVSTT}} = \sum_{k=0}^{\infty} \frac{2}{\eta^2} \left\{ \left[ \frac{k(k+1) + \xi^2}{2k+1} \right] \\ \times \left( \left| F_{\text{M}}^{(k)} \right|^2 - \left| F_{\text{Z}}^{(k)} \right|^2 \right) \right\} + \frac{k+1}{(k+1)^2 + \eta^2} - \frac{1}{k+1} \right],$$

the modulus of its value becomes less than 0.05% already at N = 65 (Fig. 3).

# 4. MOTT'S CORRECTION AND DIFFERENCE BETWEEN THE LINDHARD–SØRENSEN AND BLOCH CORRECTIONS

We also examined how closely the difference between the Lindhard–Sørensen and Bloch corrections  $\Delta L_{\rm LS-B}$  coincides with the Mott correction  $\Delta L_{\rm M}$ calculated by the method [21], which does not use perturbation theory. In calculating the corrections (12) and (9), summation to k = 5000 was performed using the Wolfram Mathematica CAS. Table 2 shows the results of these calculations for uranium (Z = 92). It can be seen excellent agreement between the  $\Delta L_{\rm LS-B}$ and  $\Delta L_{\rm MVSTT}$  corrections with an accuracy of 6 significant digits. Thus,  $\Delta L_{\rm LS-B}$  is close to the exact in  $Z\alpha$ correction  $\Delta L_{\rm M}$ , and not to its linear approximation (5) as stated in some references.

Figure 4 shows the values of these corrections, as well as the Mott correction calculated by the approximate methods of Jackson and McCurthy ( $\Delta L_{MJM}$ ),

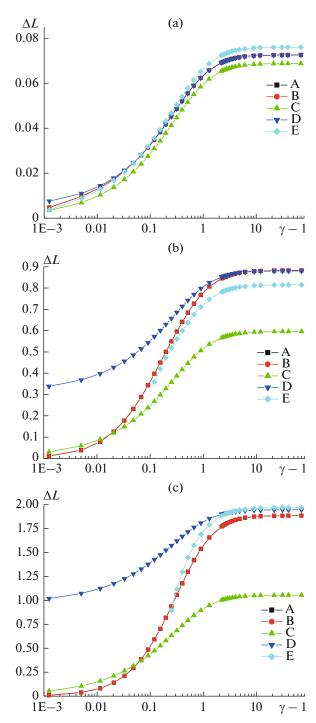


Fig. 4. Difference between the Lindhard–Sørensen and Bloch corrections (A) in the point nucleus approximation and the Mott correction obtained by the VSTT (B), JM (C), ME (D), and A (E) methods over the range  $0.0500 \le \beta \le 0.9999$  for Z = 6 (a), 52 (b), and 92 (c).

Morgan and Eby ( $\Delta L_{MME3}$ ), and Ahlen ( $\Delta L_{MA}$ ) over the range  $0.0500 \le \beta \le 0.9999$  for a number of elements.

Figure 4a shows that for small Z, all approximations give a result close to that obtained in [22]. How-

β	0.1	0.2	0.3	0.4	0.5	0.6	0.7	0.8	0.9
$\Delta L_{\rm LS-B}$	0.0372735	0.139856	0.293763	0.485402	0.703029	0.936563	0.177409	1.418710	1.655487
$\Delta L_{\rm MVSTT}$	0.0372735	0.139856	0.293763	0.485402	0.703029	0.936563	0.177409	1.418710	1.655487

**Table 2.** Difference between the Lindhard–Sørensen correction in the point nucleus approximation and the Bloch correction,  $\Delta L_{\text{LS-B}}$  (12), as well as the Mott correction (9) obtained by the VSTT method for Z = 92 over the  $\beta$  range  $0.1 \le \beta \le 0.9$ 

ever, at medium and high values of Z, the method of Jackson and McCarthy gives very underestimated values of Mott's correction (Figs. 4b and 4c). The method of Morgan and Eby provides the best result for small Z. However, as can be seen from Fig. 4, this method gives the incorrect behavior of the Mott correction at small  $\beta$  values, which is especially noticeable at medium and high Z values. Equation (6) also predicts a nonzero value of Mott's correction when  $\beta$ tends to zero. Ahlen's approximation gives a correction,  $\Delta L_{MA}$  that is less than  $\Delta L_{LS-B}$  correction by 8% at Z = 52 (Fig. 4b) and more than  $\Delta L_{\text{I,S-B}}$  by 4% at Z = 92 and  $\beta = 0.9999$  (Figs. 4c), which is consistent with the conclusions of [21]; in other words,  $\Delta L_{MA}$  has uncertain accuracy. At low energies, this approximation leads to non-physical negative values of  $\Delta L_{\rm MA}$ , according to performed calculations. So, for example, while  $\Delta L_{\text{MVSTT}} = \Delta L_{\text{LS}-B} = 0.125079$  for Z = 52 and  $\beta = 0.2$ , the corresponding  $\Delta L_{MA}$  value is -0.772283. Thus, the obtained results confirm the conclusion of [21] about the incorrect behavior of some approximate results for Mott's corrections at  $\beta \rightarrow 0$ , as well as about their limited range of applicability and uncertain accuracy.

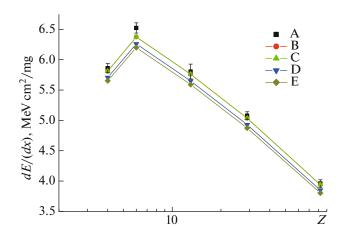


Fig. 5. Ionization losses of relativistic ( $\beta = 0.839$ ) Xe particles in the Be, C, Al, Cu, and Pb targets (left to right): experimental (A) and calculated values with the corrections  $\Delta L_{LS}$  (B),  $\Delta L_{MBVSTT}$  (C),  $\Delta L_{MBA}$  (D), and  $\Delta L_{MBJM}$  (E).

## 5. NUMERICAL RESULTS FOR STOPPING POWER

To compare various methods for calculating stopping power between each other and with experiment, we calculated the quantity  $S(E) \equiv -d \bar{E}/(\rho dx)$  (1) with the stopping numbers  $L_0$  and  $L = L_0 + \Delta L$ , where the  $\Delta L$  means the total Mott–Bloch correction  $\Delta L_{\rm MB}$  (4)<sup>3</sup>, calculated using formulas (5), (7)–(9), and the Lindhard–Sørensen correction  $\Delta L_{\rm LS}$  (10) (Tables 3.1, 3.2 and Fig. 5).

The results of calculations from [8] in the firstorder Born approximation (third column) and based on the Mott exact cross section (seventh column), when they are different from our results, are given in brackets.

Tables 3.1 and 3.2 show that the results obtained by the method [21] are close to those obtained in [8] by integrating the Mott scattering cross section. Since the calculations by the latter method are much simpler. this demonstrated the efficiency of using this method instead of the standard method of integrating the Mott-exact scattering cross section in the case when the lower integration limit tends to zero. Table 3 also demonstrates that the results obtained by the latter method coincide with the results of calculating the stopping power by the method of Lindhard and Sørensen up to the seventh significant digit. It is also obvious from it that the results obtained by these three methods [8, 21, 22] and the Matveev method are consistent with the experimental ones within the experimental error, whereas the Ahlen and Jackson-McCarthy methods give understated values in comparison with the experiment (see Table 3.1 and Fig. 5).

The results obtained confirm the conclusions made in [15] that the Bethe formula gives a large error in the computing the ionization losses by heavy ions in solids.

### SUMMARY AND CONCLUSIONS

• In this work, numerical implementation of the VSTT method [21] based on the calculation of the Mott exact cross section is given and the preference for using this method instead of the standard method of

<sup>&</sup>lt;sup>3</sup> The "Mott–Bloch–Ahlen correction" [24] was calculated according to [30] to ensure its correct comparison with the Mott–Bloch correction calculated by other methods.

## KATS et al.

**Table 3.** Electronic stopping power S(E) in MeV cm<sup>2</sup> mg<sup>-1</sup>, calculated without  $\Delta L$ , with the total Mott–Bloch corrections  $\Delta L_{MBJM}$ ,  $\Delta L_{MBA}$ ,  $\Delta L_{MBMT}$ , and  $\Delta L_{MBVSTT}$ , as well as with the Lindhard–Sørensen correction  $\Delta L_{LS}$ , in comparison with experimental data from [8]

Projectile	Target	$S_0$	S <sub>MBJM</sub>	S <sub>MBA</sub>	S <sub>MBMT</sub>	S <sub>MBVSST</sub>	S <sub>LS</sub>	Experiment	
	Be	0.125035	0.125933	0.126061	0.126004	0.126022	0.126022	$0.125\pm0.002$	
$^{18}_{8}O$ 690 MeV/u ( $\beta = 0.819$ )	С	0.137066	0.138077	0.138220	0.138156	0.138178	0.138178	$0.138 \pm 0.004$	
	Al	0.122963	0.123937	0.124076	0.124014	0.124035	0.124035	$0.123\pm0.004$	
	Pb	0.082791	0.083591	0.083705	0.083655	0.083671	0.083671	$0.084\pm0.002$	
	Be	0.573850	0.582735	0.585039	0.583828	0.584732	0.584732	$0.578 \pm 0.016$	
$^{40}_{18}{ m Ar}$	С	0.628435 (0.629)	0.638435	0.641029	0.639665	0.640683	0.640683	0.640±0.019	
985 MeV/u $(8 - 0.874)$	Al	0.568963	0.578608	0.581110	0.579794	0.580776	0.580776	$0.584\pm0.019$	
$(\beta = 0.874)$	Cu	0.494021	0.503157	0.505526	0.504280	0.505210	0.505210	$0.494\pm0.016$	
	Pb	0.386315	0.394237	0.396292	0.395211	0.396018	0.396018	$0.389\pm0.012$	
<b>3.2.</b> Medium-Z particles									
Projectile	Target	$S_0$	S <sub>MBJM</sub>	$S_{ m MBA}$	$S_{ m MBMT}$	$S_{\rm MBVSST}$	S <sub>LS</sub>	Experiment	
$^{86}_{36}$ Kr 900 MeV/u	Ве	2.34572	2.40567	2.43801	2.43794	2.43738 (2.438)	2.43738	$2.432 \pm 0.037$	

5.70788

6.26128

5.64940

4.92926

5.82166

6.38934

5.77291

5.04624

5.81012

(5.812)

6.37635

(6.378)

5.76038

(5.755)

5.03438

(5.036)

**3.1.** Low-*Z* particles

 $(\beta = 0.861)$ 

<sup>136</sup><sub>54</sub>Xe

780 MeV/u

 $(\beta = 0.839)$ 

Be

С

Al

Cu

integrating the Mott cross section is demonstrated for the case when the lower integration limit tends to zero.

5.48721

(5.812)

6.01291

(6.014)

5.40984

(5.404)

4.70236

(4.703)

5.65418

6.20084

5.59110

4.87404

• Using the latter result, the Mott correction  $(\Delta L_{\rm M})$  and the total Mott–Bloch corrections were computed for the ranges of a gamma factor of approximately  $1 \leq \gamma \leq 10$  and the ion nuclear charge number  $6 \leq Z \leq 114$ .

• The Lindhard–Sørensen corrections in the point nucleus approximation and also the difference between the Lindhard–Sørensen and Bloch corrections ( $\Delta L_{\rm LS-B}$ ) were also calculated in the  $\gamma$  and Z ranges under consideration.

• It is shown that the difference between the Lindhard–Sørensen and Bloch corrections and the Mott correction obtained by the exact in  $Z\alpha$  VSTT method coincide up to the seventh decimal digit over the range of approximately  $1 \le \gamma \le 15$ .

5.81012

6.37635

5.76038

5.03438

 $5.861\pm0.076$ 

 $6.524 \pm 0.084$ 

 $5.806 \pm 0.121$ 

 $5.077 \pm 0.066$ 

• In contrast by the two above-mentioned rigorous methods, the approximate methods have a very limited range of applicability and either (i) give a large difference in the  $\Delta L_{\rm M}$  values (as, for example, the Jackson–McCarthy method in the  $\gamma$  range about from 1.01 to 15), or (ii) have an incorrect threshold behavior (e.q. the Morgan–Eby method in the  $\gamma$  range from 1 to 2), or (iii) are characterized by an uncertain accuracy (for example, Ahlen's method in the  $\gamma$  range about from 1.01 to 15, which also gives non-physical negative values at  $\gamma$  less than 1.01) for medium- and high-Z ions. For low-Z ions, these methods give the

 $\Delta L_{\rm M}$  values rather close to those obtained by rigorous methods.

• Calculation of the total Mott–Bloch correction  $(\Delta L_{\rm MB})$  by the VSTT methods and the Lindhard– Sørensen correction  $(\Delta L_{\rm LS})$  over the  $\gamma$  and Z ranges  $0.01 \leq \gamma - 1 \leq 10$  and  $6 \leq Z \leq 114$  gives excellent agreement. The relative difference between these two corrections is less than 0.1% at the upper summation limit N > 600.

• We also showed that the results of stopping power calculations obtained by the LS and VSTT methods coincide with each other also up to the seventh significant digit and provide the best agreement with experimental data, while the approximate methods of Ahlen and Jackson-McCarthy give understated values in comparison with the experiment for medium-Z particles (Z = 36, 54).

Thus, we can conclude that at intermediate energies, when a heavy ion can be considered as a pointlike particle, both methods, the method based on calculating the Mott exact cross section and the Lindhard–Sørensen method, can be successfully used in electronic stopping calculations for relativistic heavy ions.

### ACKNOWLEDGMENTS

The authors express their gratitude to Professor Peter Sigmund (University of Southern Denmark) for his interest in our work.

### REFERENCES

- P. Sigmund and A. Schinner, "Progress in understanding heavy-ion stopping," Nucl. Instrum. Methods Phys. Res., Sect. B 382, 15–25 (2016). https://doi.org/10.1016/j.nimb.2015.12.041
- N. Forcellini and E. Artacho, "Floquet theory for the electronic stopping of projectiles in solids," arXiv: 1908.09783 [cond-mat.mtrl-sci] (2019).
- 3. H. Bethe, "Bremsformel für Elektronen relativistischer Geschwindigkeit," Z. Phys. **76**, 293–299 (1932). https://doi.org/10.1007/BF01342532
- H. Bichsel, D. E. Groom, and S. R. Klein, "Passage of particles through matter," in *Review of Particle Physics*, Ed. by M. Tanabashi et al., Chap. 33, Phys. Rev. D 98, 030001–030039 (2018).
- 5. P. Sigmund, Particle Penetration and Radiation Effects: General Aspects and Stopping of Swift Point Particles, Vol. 151 of Springer Series in Solid State Sciences (Springer, Berlin, Heidelberg, 2006).
- F. Bloch, "Zur Bremsung Rasch Bewegter Teilchen Beim Durchgang durch Materie," Ann. Phys. 16, 285– 320 (1933). https://doi.org/10.1002/andp.19334080303
- N. F. Mott, "The polarization of electrons by double scattering," Proc. R. Soc. London, Ser. A 135, 429– 458 (1932). https://doi.org/10.1098/rspa.1932.0044

C. Scheidenberger et al., "Direct observation of systematic deviations from the Bethe stopping theory for relativistic heavy ions," Phys. Rev. Lett. 73, 50–53 (1994).

https://doi.org/10.1103/PhysRevLett.73.50

- C. Scheidenberger, H. Geissel, Th. Stohlker, et al., "Charge states and energy loss of relativistic heavy ions in matter," Nucl. Instrum. Methods Phys. Res., Sect. B 98, 36–40 (1994).
- S. D. Bogdanov, S. S. Bogdanov, E. E. Zhurkin, and V. F. Kosmach, "Investigation of the passage of 100– 1000-MeV/nucleon superheavy ions through homogeneous media," J. Exp. Theor. Phys. 88, 220–226 (1999).
- 11. H. Geissel, H. Weick, C. Scheidenberger, R. Bimbot, and D. Gardes, "Experimental studies of heavy-ion slowing down in matter," GSI Preprint No. 2002-24 (2002).
- G. Tarle and M. Solarz, "Evidence for higher-order contributions to the stopping power of relativistic iron nuclei," Phys. Rev. Lett. 41, 483–486 (1978).
- M. H. Salamon, S. P. Ahlen, G. Tarle, and K. C. Crebbin, "Measurement of higher order corrections to stopping power for relativistic Ne, Ar and Fe beams," Phys. Rev. A 23, 73–76 (1981).
- P. B. Eby and S. H. Morgan, Jr., "Charge dependence of ionization energy loss for relativistic heavy nuclei," Phys. Rev. A 6, 2536–2541 (1972). https://doi.org/10.1103/PhysRevA.5.2536
- S. H. Morgan, Jr. and P. B. Eby, "Corrections to the Bethe-Bloch formula for average ionization energy loss of relativistic heavy nucley," Nucl. Instrum. Methods Phys. Res. 106, 429–435 (1973). https://doi.org/10.1016/0029-554X(73)90303-0
- J. D. Jackson and R. L. McCarthy, "Z<sup>3</sup> corrections to energy loss and range," Phys. Rev. B 6, 4131–4141 (1972).

https://doi.org/10.1103/PhysRevB.6.4131

- W. A. McKinley and H. Feshbach, "The Coulomb scattering of relativistic electrons by nuclei," Phys. Rev. 74, 1759–1763 (1948). https://doi.org/10.1103/PhysRev.74.1759
- W. R. Johnson, T. A. Weber, and C. J. Mullin, "Coulomb scattering of polarized electrons," Phys. Rev. 121, 933–939 (1961).
- S. P. Ahlen, "Z<sub>1</sub><sup>7</sup> stopping-power formula for fast heavy ions," Phys. Rev. A 17, 1236–1239 (1978). https://doi.org/10.1103/PhysRevA.17.1236
- V. I. Matveev, "Effective stopping of relativistic composite heavy ions colliding with atoms," Tech. Phys. 47, 523–528 (2002). https://doi.org/10.1134/1.1479976
- O. O. Voskresenskaya, A. N. Sissakyan, A. V. Tarasov, and G. T. Torosyan, "Expression for the Mott corrections to the Bethe–Bloch formula in terms of the Mott partial amplitudes," JETP Lett. 64, 604–607 (1996). https://doi.org/10.1134/1.567276
- J. Lindhard and A. H. Sorensen, "Relativistic theory of stopping for heavy ions," Phys. Rev. A 53, 2443–2456 (1996). https://doi.org/10.1103/PhysRevA.53.2443

PHYSICS OF PARTICLES AND NUCLEI LETTERS Vol. 18 No. 3 2021

- S. Datz, H. F. Krause, C. R. Vane, H. Knudse, P. Grafstrom, and R. H. Schuch, "Effect of nuclear size on the stopping power of ultrarelativistic heavy ions," Phys. Rev. Lett. 77, 2925–2928 (1996). https://doi.org/10.1103/PhysRevLett.77.2925
- B. A. Weaver and A. J. Westphal, "Energy loss of relativistic heavy ions in matter," Nucl. Instrum. Methods Phys. Res., Sect. B 187, 285–301 (2002).
- I. L. Rakhno, N. V. Mokhov, and S. I. Striganov, "Modeling heavy ion ionization loss in the MARS15 code," arXiv: physics/0505043v2 [physics.comp-ph] (2005).
- R. M. Curr, "The Coulomb scattering of high-energy electrons and positrons by nuclei," Proc. Phys. Soc. London, Ser. A 68, 156 (1955).

- J. A. Doggett and L. V. Spencer, "Elastic scattering of electrons and positrons by point nuclei," Phys. Rev. 103, 1597–1601 (1956). https://doi.org/10.1103/PhysRev.103.1597
- 28. S. P. Ahlen, "Theoretical and experimental aspects of the energy loss of relativistic heavily ionizing particles," Rev. Mod. Phys. 52, 121–173 (1980). https://doi.org/10.1103/RevModPhys.52.121
- 29. D. N. Banko and P. B. Kats, "Methods for calculating the Mott correction to the Bethe–Bloch formula," in *Proceedings of the Republ. Sci.-Pract. Conference on Mendeleev Readings, 2019,* Ed. by N. Yu. Kolbas (BrGU, Brest, 2019), pp. 8–11.
- S. P. Ahlen, "Calculation of the relativistic Bloch correction to stopping power," Phys. Rev. A 25, 1856–1867 (1982).

https://doi.org/10.1103/PhysRevA.25.1856